

A Service of



Leibniz-Informationszentrum Wirtschaft Leibniz Information Centre

Groh, Arnold et al.

#### **Research Report**

AQUAHUB impact evaluation: Final assignment report

Research Reports, No. 19/2024

#### **Provided in Cooperation with:**

Austrian Foundation for Development Research (ÖFSE), Vienna

Suggested Citation: Groh, Arnold et al. (2024): AQUAHUB impact evaluation: Final assignment report, Research Reports, No. 19/2024, Austrian Foundation for Development Research (ÖFSE), Vienna, https://www.oefse.at/publikationen/research-reports/detail-research-report/publication/show/Publication/aquahub-impact-evaluation/

This Version is available at: https://hdl.handle.net/10419/300694

#### Standard-Nutzungsbedingungen:

Die Dokumente auf EconStor dürfen zu eigenen wissenschaftlichen Zwecken und zum Privatgebrauch gespeichert und kopiert werden.

Sie dürfen die Dokumente nicht für öffentliche oder kommerzielle Zwecke vervielfältigen, öffentlich ausstellen, öffentlich zugänglich machen, vertreiben oder anderweitig nutzen.

Sofern die Verfasser die Dokumente unter Open-Content-Lizenzen (insbesondere CC-Lizenzen) zur Verfügung gestellt haben sollten, gelten abweichend von diesen Nutzungsbedingungen die in der dort genannten Lizenz gewährten Nutzungsrechte.

#### Terms of use:

Documents in EconStor may be saved and copied for your personal and scholarly purposes.

You are not to copy documents for public or commercial purposes, to exhibit the documents publicly, to make them publicly available on the internet, or to distribute or otherwise use the documents in public.

If the documents have been made available under an Open Content Licence (especially Creative Commons Licences), you may exercise further usage rights as specified in the indicated licence.





A 1090 Vienna, Sensengasse 3, Austria
T +43 1 3174010 F -150
E office@oefse.at | www.oefse.at

# AUSTRIAN FOUNDATION FOR DEVELOPMENT RESEARCH

## **AQUAHUB Impact Evaluation**

Assignment Report

### **ANNEXES**

November 30, 2023

| Annex 1: Evaluation Matrix including results and evidence              |  |
|--|--|
| Annex 2: ADA Evaluation Results Assessment Form                        |  |
| Annex 3: Revised ToC – Theory of Change                                |  |
| Annex 4: Alumni Survey Report21  |  |
| Annex 5: Publication Analysis Report                                   |  |
| Annex 6: Summaries of recommendations from anonymous questionnaires 57 |  |
| Annex 7: List of interviews and workshops65                            |  |
| Annex 8: List of consulted documents                                   |  |

### **ANNEX 1**

# EVALUATION MATRIX INCLUDING RESULTS AND EVIDENCE

| Evaluation question   | Indicators   | Sources   | Data collection methods   | Results                  | Evidence   |  |  |  |  |  |  |  |  |
|---|--|---|---|--------------------------|--|--|--|--|--|--|--|--|--|
| Evaluation criterion: Outcome   |  |   |   |                          |  |  |  |  |  |  |  |  |  |
| To what degree did the implementation of the LWM & AEEM master's programmes, as well as the implementation of international standards contribute to the establishment of high-quality joint-degree master's programmes for the sustainable management of freshwater ecosystems? | <ul> <li>Amount of national/regional applications</li> <li>Degree of master's programmes correspondence with national/regional higher education and sustainability policies and quality standards in higher education.</li> <li>Amount/percentage of graduates in relevant positions in academic, public, private or CSO institutions/organisations relevant for freshwater ecosystems.</li> </ul> | <ul> <li>Project documents         (proposals, progress         reports, evaluation         reports)</li> <li>IPGL database</li> <li>National/regional policy         documents</li> <li>University reports</li> <li>alumni tracer study</li> <li>relevant resource         persons (alumni,         programme managers,         academic staff,         employers etc.)</li> </ul> | Systematic document analysis     online survey (alumni tracer study)     semi-structured interviews with resource persons | To a very<br>high degree | <ul> <li>between 2019–2023:<br/>LWM: 101–177<br/>applications/year AEEM:<br/>77–250 applications /<br/>year</li> <li>Online survey:<br/>98% report programme<br/>as high quality<br/>89% employed in<br/>relevant institutions<br/>(HEST, government,<br/>private sector, intern.<br/>agency, NGO)</li> <li>Interviewees and<br/>anonymous<br/>questionnaires confirm<br/>high quality of<br/>programme</li> </ul> |  |  |  |  |  |  |  |  |

| To which extent did the implementation of the AEEM master's programme, the involvement of external resource persons, the network of southern and northern HEST institutions, and the web-based network platform contribute to South-South collaborations and to an enhancement of collective impact?                       | <ul> <li>Amount of regional and international (South-South) collaborations</li> <li>Amount/Percentage of regional/international applicants/students</li> <li>Degree of institutionalisation of these collaborations</li> <li>Intensity of academic exchange</li> <li>Amount of joint (research) projects and conferences</li> <li>Amount of internationally perceived papers / research findings</li> </ul> | <ul> <li>Project documents</li> <li>University reports</li> <li>Master thesis and scientific publications</li> <li>Website analysis</li> <li>Relevant resource persons (alumni, programme managers, academic staff, employers etc.)</li> </ul> | <ul> <li>Systematic document analysis</li> <li>Semi-structured interviews with resource persons</li> <li>Participant observations</li> <li>Storytelling</li> </ul>                        | To a high extent.  Limitations: Online Aquahub platform not effective to its full potential; Need of formalization of networking in Kenya/Uganda | <ul> <li>between 2019–2022:         3–6 project         applications/year</li> <li>Publication analysis: Ca         50% of alumni in Kenya         &amp; Uganda, 24% in         Ethiopia publish in         Scopus-listed journals</li> <li>Interviewees and         anonymous         questionnaires confirm         collective impact through         functioning network</li> </ul> |
|--|---|--|---|--|--|
| To what extent did the implementation of the LWM & AEEM master's programmes, the implementation of international standards, and the research, teaching & skills training of staff contribute to the provision of highly qualified graduates to the job market in order to improve the management of freshwater ecosystems? | <ul> <li>Amount/percentage of graduates in relevant positions in academic, public, private or CSO institutions/organisations relevant for freshwater ecosystems.</li> <li>Degree of correspondence of knowledge &amp; skills acquired at LWM &amp; AEEM with job requirements.</li> </ul>   | IPGL database     alumni tracer study     relevant resource persons (alumni, employers, programme managers etc.)   | <ul> <li>database<br/>assessment</li> <li>online survey<br/>(alumni tracer<br/>study)</li> <li>Semi-structured<br/>interviews with<br/>resource persons</li> <li>Story telling</li> </ul> | To a very high extent  | Online survey:     89% employed in     relevant institutions     (HEST, government,     private sector, intern.     agency, NGO)     92% report that     knowledge and skills are     useful in their job  Interviewees confirm     graduates'     competitiveness on the     job market   |

| To what extent did the implementation of the LWM & AEEM master's programmes, the network of southern and northern HEST institutions, and the MSc research projects and publications contribute to the implementation of projects and research towards the sustainable management of freshwater ecosystems and its resources? | <ul> <li>Amount of projects and research publications relevant to the sustainable management of freshwater ecosystems.</li> <li>Increase/decrease of amount of projects/publications and dedicated funds over the project period.</li> <li>Influence of research findings at national/regional/internatio nal level (number of citations)</li> </ul> | IPGL database     Alumni tracer study     Scientific metadatabases     relevant resource persons (academic staff, programme managers etc.) | <ul> <li>database<br/>assessment</li> <li>online survey<br/>(alumni tracer<br/>study)</li> <li>search in meta-<br/>databases</li> <li>Semi-structured<br/>interviews with<br/>resource persons</li> </ul> | To a high extent  Limitations: outreach to communities and policy level less than at scientific level; policy implement-tation challenging | <ul> <li>between 2019–2022:         3–6 project applications         / year</li> <li>Publication analysis: Ca         50% of alumni in Kenya         &amp; Uganda,         24% in Ethiopia publish         in Scopus-listed         journals.         Median of citations:         30 (Kenya),         77 (Uganda),         24 (Ethiopia)</li> <li>Interviewees state that         there are projects being         implemented, but         community and policy         level are incipient and         challenging.</li> </ul> |
|--|--|--|---|--|---|
|--|--|--|---|--|---|

| n<br>ir<br>te<br>ir<br>A | To what degree did the network of northern and southern HEST institutions and the research, eaching & skills training of staff increase the capacity of Eastern african HEST institutions and itrengthen them in achieving their levelopment goals? | <ul> <li>Increase/decrease in number of (academic) courses, modules, trainings offered relevant to of freshwater ecosystems and related fields at the involved institutions of over the project period.</li> <li>Increase/decrease in relevant infrastructure at</li> </ul> | <ul> <li>Project documents (in particular external and internal evaluation reports)</li> <li>University reports</li> <li>National reports on quality of higher education institutions (if available)</li> </ul> | Systematic document analysis     Semi-structured interviews with resource persons | To a very<br>high degree | Interviewees confirm the contribution of IPGL courses to institution building at the involved partner institutions as well as to the establishment of the scientific field at other HEST institutions through IPGL graduates.   |
|--------------------------|---|---|---|---|--------------------------|---|
|                          |   | relevant infrastructure at the involved institutions  Correspondence with national/international quality standards in higher education  Perception of increased quality of teaching, research, administration as a consequence of implemented trainings                     | 1   |   |                          | <ul> <li>Interviewees confirm that scientific staff at national research institutions has increased substantially, many of which are IPGL graduates.</li> <li>Interviewees confirm high quality of infrastructure and of teaching, research and administration</li> </ul> |

| To what degree did the network of northern and southern HEST institutions and the dissemination of research results and outreach to stakeholders and society contribute to increasing the knowledge and awareness on sustainable management of freshwater ecosystems? | <ul> <li>Perception of relevance of network, research results and outreach measures to policy makers and institutions in the field of water and resource protection.</li> <li>Perception of relevance of network, research results and outreach measures to communities depending on freshwater ecosystems.</li> </ul> | Relevant resource persons (staff of governmental agencies, institutions, members of communities, CSOs, ) | Semi-structured interviews with resource persons     Story telling | Not fully assessable | <ul> <li>Interviewees confirmed relevance of IPGL research for policy elaboration, but also reported challenging implementation.         Community outreach was stated, but as incipient.     </li> <li>Knowledge and awareness increase in wider society strongly influenced by contextual factors and therefore not fully assessable.</li> </ul> |
|---|--|--|--|----------------------|--|
|---|--|--|--|----------------------|--|

| Evaluation question   | Indicators   | Sources  | Data collection methods  | Results   | Evidence  |  |  |  |  |  |  |  |  |
|---|--|--|--|---|---|--|--|--|--|--|--|--|--|
| Evaluation criterion: Impact  |  |  |  |   |   |  |  |  |  |  |  |  |  |
| To what extent did the project outcomes (high quality joint master programmes, south-south collaborations, highly qualified graduates, relevant projects and research, increased institutional capacities) contribute to enhanced institutional capabilities supportive of the sustainable management of freshwater ecosystems and their resources in Eastern African countries as well as the emergence of a resilient and self-confident Eastern African limnology, as part of the global limnological science community, tangible in terms of the locally/regionally determination of research topics, the perception of and reference to local/regional research findings in the regional/international research community. In particular, it shall be assessed to what extent the specific limnological knowledge about subtropical and tropical conditions that has arisen in the East African limnology has strengthened the resilience awareness of the regions and to what extent a self-confident, global South-South knowledge transfer is promoted. | Degree of emergence of an independent Eastern African approach to tropical limnology     Role and influence of African partners in joint management structures and in establishing research/teaching agendas     Local/regional relevance of chosen research topics     Influence of research findings at national /regional /international level     Amount of (research) institutions relevant to the field and quality of relations to IWM/AEEM     Perception of relevance of IWM/AEEM research and projects to policy makers and communities related to freshwater ecosystems | Alumni tracer study     Scientific metadatabases     Relevant resource persons (academic staff, programme managers, staff of governmental agencies, members of community.) | online survey     (alumni tracer study)     search in metadatabases     Semi-structured interviews with resource persons     Story telling | To a high extent  Limitations: weak degree of formalization of regional network; weak South-South cooperation beyond Eastern Africa | <ul> <li>Publication analysis confirms international perception of IPGL research results</li> <li>Interviewees confirm role and influence of African partners in joint management structures and in establishing agendas.</li> <li>Interviewees confirm local/regional relevance of research, but also point to room for improvement as to chosen research topics with local relevance.</li> <li>Interviewees confirm increasing strength of relevant institutions, but also state need for formalization of the network.</li> <li>Interviewees confirm relevance of IPGL research for policymaking and communities, but also state that implementation is challenging. Cooperation with communities is incipient.</li> </ul> |  |  |  |  |  |  |  |  |

| To what extent did the project outcomes (south-south collaborations, networking highly qualified graduates, relevant projects and research, increased knowledge and awareness) contribute to enhanced individual capacities supportive of the sustainable management of freshwater ecosystems and their resources in Eastern African countries as well as the emergence of a resilient and self-confident Eastern African limnology, as part of the global limnological science community, tangible in terms of the locally/regionally determination of research topics, the perception of and reference to local/regional research findings in the regional/international research community. In particular, it shall be assessed to what extent the specific limnological knowledge about subtropical and tropical conditions that has arisen in the East African limnology has strengthened the resilience awareness of the regions and to what extent a self-confident, global South-South knowledge transfer is promoted. | <ul> <li>Degree of correspondence of knowledge &amp; skills acquired at LWM &amp; AEEM with job requirements</li> <li>Role and influence of individual graduates in their employing institutions</li> </ul> | Relevant resource persons (academic staff, programme managers, staff of governmental agencies, members of communities.) | <ul> <li>Semi-structured interviews with resource persons</li> <li>Participant observation</li> <li>Story telling</li> </ul> | To a very high extent | <ul> <li>Interviewees confirm important role of IPGL programmes for personal advancement at professional and personal level.</li> <li>Interviewees confirm impact of individual highly motivated graduates in their respective institutions.</li> </ul> |
|--|---|---|--|-----------------------|---|
|--|---|---|--|-----------------------|---|

| To what extent did increased institutional capabilities and individual capacities contribute effectively to change processes in policy making, as well as to attitudes and practices in society that support the achievement of SDGs 2, 3, 4, 6, 12, 13, 15, and 17 | Perception of relevance of<br>IWM/AEEM outcomes<br>(research findings,<br>graduates etc.) to policy<br>makers, academia and<br>communities | Relevant resource persons (academic staff, programme managers, staff of governmental agencies, members of communities) | <ul> <li>Semi-structured interviews with resource persons</li> <li>Participant observation</li> <li>Story telling</li> </ul> | Not fully<br>assessable | Change processes at the level of knowledge production can be confirmed in terms of more practical oriented teaching methods. At the level of policymaking and in wider society they could not be fully assessed due to due the strong influence of contextual factors beyond the influence of Aquahub stakeholders, especially at the level of wider society. |
|---|--|--|--|-------------------------|---|
|---|--|--|--|-------------------------|---|

## **ANNEX 2**

# ADA EVALUATION RESULTS ASSESSMENT FORM

| FOR THE EV       | OR THE EVALUATION MANAGER AND ADA PPM TO FILL IN (Part 1) |          |               |                              |                       |                   | FOR THE EVALUATOR/S TO FILL IN (Part 2)                                 |                      |                               |   |   |   |  |
|------------------|---|----------|---------------|------------------------------|-----------------------|-------------------|---|----------------------|-------------------------------|---|---|---|--|
| ADA PP<br>Number | ADA<br>Organiza-<br>tional Unit<br>managing<br>the PP     | PP Title | CRS<br>Code/s | Country<br>/ Region<br>of PP | Evaluation<br>Manager | Project<br>Budget | Evaluation<br>company/<br>evaluator                                     | Timing of evaluation | Completion date of evaluation | Assessment of results - key aspects   | Score (choose only<br>one answer for each<br>aspect assessed) | Justifiy score. Include finding and reference page/s in evaluation report.  |  |
|                  |   |          |               |                              |                       |                   | ÖFSE –<br>Austrian<br>Foundation<br>for<br>Develop-<br>ment<br>Research | 05/2022_<br>10/2023  | 10/09/2023                    | The extent to which the planned ouput/s (as defined in the project document/logframe/ Theory of Change) has/have been achieved taking into account the causal link between inputs and outputs.  | NA (Not applicable)   | This question was not part of the ToRs.   |  |
|                  |   |          |               |                              |                       |                   |   |                      |                               | The extent to which the planned outcome/s (as defined in the project document/logframe/ Theory of Change) has/have been achieved taking into account the causal link between outputs and outcomes.  |   |   |  |
|                  |   |          |               |                              |                       |                   |   |                      |                               | □ To what degree did the implementation of the LWM & AEEM master's programmes, as well as the implementation of international standards contribute to the establishment of high-quality joint-degree master's programmes for the sustainable management of freshwater ecosystems? | F (Fully achieved)  | Findings from qualitative (stakeholder interviews, alumni workshops) and quantitative (alumni survey) research confirm the high-quality of the joint-degree master's programmes (see Main Report/ Section 5). LWM and AEEM are high in demand (LWM: av. 129 applications, AEEM: av 125 applications) Graduates are highly competitive in terms of phd opportunities and at the job market. Although publication in academic journals is rather rare at MSc level, more LWM/AEEM students succeed in publishing research stemming from their MSc theses. |  |

|  |  |  |  |  | To which extent did the implementation of the AEEM master's programme, the involvement of external resource persons, the network of southern and northern HEST institutions, and the web-based network platform contribute to South-South collaborations and to an enhancement of collective impact?  L (Largely achieved)  Important network effects are visible in project applications (three to six/year) and scientific publishing (between 9 and 40 publications/year throughout the last three years) resulting from the network. In Kenya and Uganda stakeholders repeatedly expressed the desire for stronger institutionalisation of networking. In Ethiopia, the national association EFASA association has excellent results. The web-based Aquahub platform has increased the number of its members considerably to 420 since its launch in 2020. However, interviews and questionnaires pointed to varied patterns of use among alumni and stakeholders with little knowledge about and limited use of the platform. There is still room to improve the platform's networking effect. |
|--|--|--|--|--|---|
|  |  |  |  |  | To what extent did the implementation of the LWM & AEEM master's programmes, the implementation of international standards, and the research, teaching & skills training of staff contribute to the provision of highly qualified graduates to the job market in order to improve the management of freshwater ecosystems?  F (Fully achieved)  LWM & AEEM graduates are highly competitive on the job market and in phd openings. The analysis of the IPGL database confirms that a high number of alumni have employment in highly relevant positions (universities, research institutions, public entities). There is less employment, in the formal private and NGO sectors, but this is mainly due to to restricted employment opportunities.  |
|  |  |  |  |  | To what extent did the implementation of the LWM master's programme, the network of southern and northern HEST institutions, and the MSc research projects and publications contribute to the implementation of projects and research towards the sustainable management of freshwater ecosystems and its resources?  L (Largely achieved)  L (Largely achieved)  There are many projects ongoing, mostly at research levels. Projects at community level are less pronounced, but increasing. Implementation, especially at policy level, has proven to be more difficult to influence, because this level is impacted by a multitude of factors often beyond the reach of Aquahub stakeholders.   |

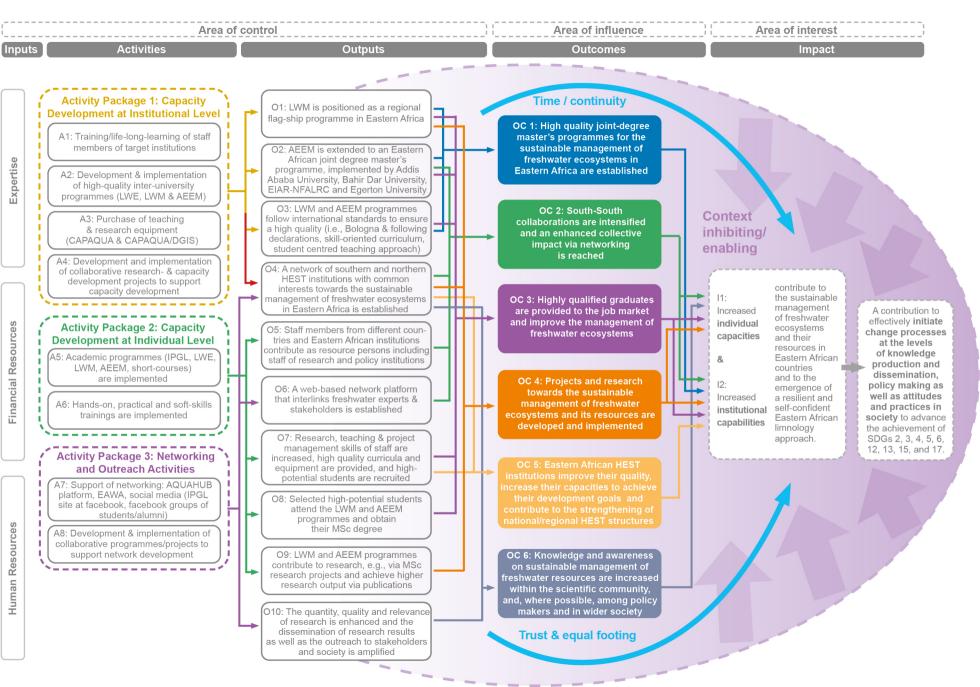
|  |  |  |  |  | □ To what degree did the network of northern and southern HEST institutions and the research, teaching & skills training of staff increase the capacity of Eastern African HEST institutions and strengthen them in achieving their development goals?                  | F (Fully achieved) | Capacity development among partner institutions has been substantial, especially at the involved research institutions in Kenya, Uganda and Ethiopia, tangible e.g. in terms of an increase in the number of scientific staff and facilities. There are also important spillovers in terms of establishing the scientific field at some universities through the employment of IPGL graduates.   |
|--|--|--|--|--|---|--------------------|--|
|  |  |  |  |  | □ To what degree did the network of northern and southern HEST institutions and the dissemination of research results and outreach to stakeholders and society contribute to increasing the knowledge and awareness on sustainable management of freshwater ecosystems? | NAS (not assessed) | A solid assessment of this research question was not possible, because there are too many context factors influencing the level of knowledge and awareness in society at large. Impact can be confirmed indirectly through the solid establishment of the scientific field in all three countries. Therefore, an increase in knowledge and awareness within the academia is highly plausible. However, this is impossible to assess in terms of the wider society. In all three countries, but especially in Uganda there is a high impact at the level of policy elaboration since some IPGL graduates have been working in ministries. Policy implementation has proved to be uncertain, however, and beyond the reach of Aquahub stakeholders. Cooperation with communities is increasing, but needs to be further developed in quantity and quality. |

|  |  |  |  |  | 3. The extent to which the PP contributed to the objectives at impact level (as defined in the project document/logframe/ ToC).  |
|--|--|--|--|--|--|
|  |  |  |  |  | To what extent did the project outcomes (high quality joint master programmes, south-south collaborations, highly qualified graduates, relevant projects and research, increased institutional capacities) contribute to enhanced institutional capabilities supportive of the sustainable management of freshwater ecosystems and their resources in Eastern African countries as well as the emergence of a resilient and self-confident Eastern African limnological science community, tangible in terms of the locally/regionally determination of research topics, the perception of and reference to local/regional research community. In particular, it shall be assessed to what extent the specific limnological knowledge about subtropical and tropical conditions that has arisen in the East African limnology has strengthened the resilience awareness of the regions and to what extent a self-confident, global South-South knowledge transfer is promoted. |

|  |  |  |  |  | □ To what extent did the project outcomes (south-south collaborations, networking highly qualified graduates, relevant projects and research, increased knowledge and awareness) contribute to enhanced individual capacities supportive of the sustainable management of freshwater ecosystems and their resources in Eastern African countries as well as the emergence of a resilient and self-confident Eastern African limnology, as part of the global limnological science community, tangible in terms of the locally/regionally determination of research topics, the perception of and reference to local/regional research findings in the regional/international research community. In particular, it shall be assessed to what extent the specific limnological knowledge about subtropical and tropical conditions that has arisen in the East African limnology has strengthened the resilience awareness of the regions and to what extent a self-confident, global South - South knowledge transfer is promoted | F (Fully achieved) | Individual scientific capacities at the highest level of the involved lectures and researchers can be confirmed in terms of their scientific output as visible in the publication analysis. Almost all alumni confirmed the outstanding impact their IPGL programme experience had on their personal development.   |
|--|--|--|--|--|---|--------------------|---|
|  |  |  |  |  | □ To what extent did increased institutional capabilities and individual capacities contribute effectively to change processes at the level of knowledge production and dissemination, in policymaking, as well as to attitudes and practices in society to foster sustainable development?   | NAS (not assessed) | A solid assessment of this question was not possible due to the strong influence of contextual factors beyond the influence of Aquahub stakeholders, especially at the level of wider society. Change processes at the level of knowledge production can be confirmed in terms of more practical oriented teaching methods. At the level of policymaking and in wider society the above restrictions apply. |

|  |  |  |  |  | The extent to which the outputs, outcomes and impact achieved contributed to results related to the relevant cross-cutting issues. Please add a justification for each relevant cross-cutting issue. | , , ,               | This question was not part of the ToRs. |
|--|--|--|--|--|--|---------------------|---|
|  |  |  |  |  | 5. Have the right approaches – with a view to implementing ADA's overarching principles – been adopted to ensure results achievement?  | NA (Not applicable) | This question was not part of the ToRs. |

# ANNEX 3 REVISED ToC – THEORY OF CHANGE

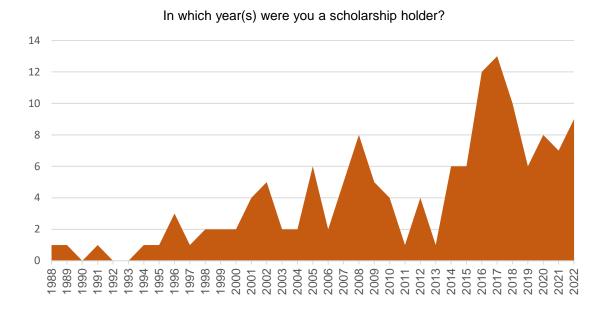


# ANNEX 4 ALUMNI SURVEY REPORT

The questionnaire was elaborated using the Limesurvey application and sent out on 10/17/2022 to a total of 370 participants who had attended an IPGL programme. The questionnaire was completed by 132 people by 7/11/2022. This corresponds to a response rate of about 28%.

The survey contains a total of 27 questions. The results are presented below.

Question 1: In which year(s) were you a scholarship holder? Please add the places where your limnology training took place.

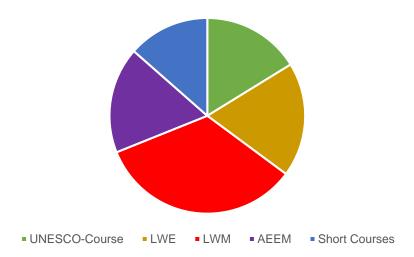


The graph shows the distribution of participants by the year in which they took an IPGL course. On the x-axis is the year when the participant attended an IPGL course. The y-axis shows the number of participants who took an IPGL course in that year and filled in the questionnaire.

Question 2: Which degree/certificate did you get upon completion of the course?

| Answer        | Count | Percentage |
|---------------|-------|------------|
| UNESCO-Course | 24    | 18,18%     |
| LWE           | 28    | 21,21%     |
| LWM           | 50    | 37,88%     |
| AEEM          | 26    | 19,70%     |
| Short Courses | 20    | 15,15%     |

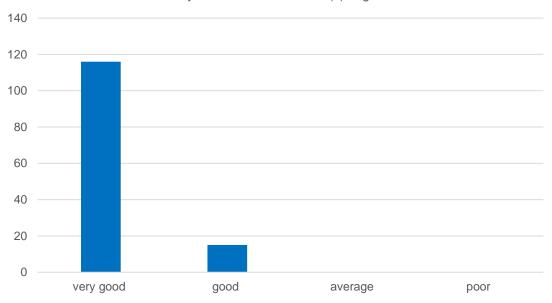
Which degree/certificate did you get upon completion of the course?



Question 3: How do you evaluate the course(s) in general?

| Answer    | Count | Percentage |
|-----------|-------|------------|
| very good | 116   | 87,88%     |
| good      | 15    | 11,36%     |
| average   | 0     | 0,00%      |
| poor      | 0     | 0,00%      |



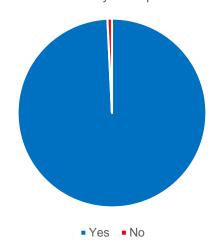


Question 4: Did the course(s) meet your expectations?

Please comment why it did/did not meet your expectations.

| Answer    | Count | Percentage |
|-----------|-------|------------|
| Yes       | 129   | 97,73%     |
| No        | 1     | 0,76%      |
| Comments  | 95    | 71,97%     |
| No answer | 2     | 1,52%      |

Did the course(s) meet your expectations? Please comment why it did/did not meet your expectations.



#### Comments

Numerous participants describe in the comments that they perceived the courses as interesting, motivating and informative. Likewise, it was frequently mentioned that the skills and knowledge acquired in the courses were and are helpful both in employment and in practice. The design and structure of the courses also met with a positive response.

Critical voices had wished for more handling of software. Three participants argued that training in GIS programs would have been a useful addition. One participant criticized the lack of equipment, such as high quality microscopes.

## Question 5: Please indicate strengths and weaknesses of your training course

#### Strengths:

The strengths of the courses were commented on in detail, resulting in a positive overall picture. The competence of the professors was mentioned remarkably often, the structure of the courses was also praised in many cases. The coordination of the programmes was praised for the most part, although shortcomings were also mentioned in isolated cases.

Furthermore, many course participants rated the high practical part as very positive. The international character of the courses was also highlighted as a strength.

#### Weaknesses:

Although many of the comments focused on the strengths of the courses, by far the most frequently cited weakness was the amount of content combined with the short amount of time to internalize it. Some participants felt pressured by this, and some recommended breaks between the country modules. There was also a renewed desire for training on software programs, especially GIS programs. One participant commented on high costs while relatively poor service quality in the Kenyan semester.

The following table lists the most frequently mentioned strengths and weaknesses:

#### **Strenghts**

- Competent Professors
- Good structure of the courses
- Mostly good coordination
- Strong practical part
- International character

#### Weaknesses

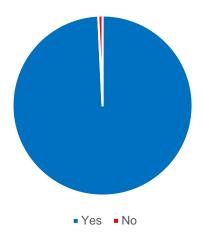
- Too much content with too little time
- Too little use of software
- Little independence

Question 6: Would you describe the course as "High Quality Education"?

Please comment your choice in consideration of your definition of "Hight Quality Education".

| Answer   | Count | Percentage |
|----------|-------|------------|
| Yes      | 130   | 98,48%     |
| No       | 1     | 0,76%      |
| Comments | 101   | 76,52%     |

Would you describe the course as "High Quality Education"?



#### Comments and Critics regarding "High Quality Education"

The almost complete classification of IPGL programs as "High Quality Education" is also evident in the comments. The most frequent argument for this is the experience and competence of the lecturers in the courses offered. Many participants discribed the courses as all-embracing and and very close to real-life issues and problems. Likewise, the design and structure of the programs were rated as "High Quality". Several participants felt that the international character and the exchange associated with it was an important feature. Some participants emphasized the high practical content as an important factor. For other participants, the international recognition of the certificates was also an important criterion.

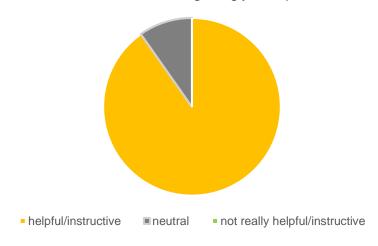
Again, the big amount of content and little time was mentioned in the comments. The following table shows the most common arguments.

- High competence of the lecturers
- Design and structure of the programmes
- High practical content
- Broad and all-embracing content
- Strong relation to "real world situations"
- Helpful for job/career
- International exchange
- International recognition of the certificates
- Confidence boosting

Question 7: How do you rate having studied abroad? Please describe your benefits and difficulties regarding your experience.

| Answer              | Count | Percentage |
|---------------------|-------|------------|
| helpful/instructive | 111   | 84,09%     |
| neutral             | 12    | 9,09%      |
| not really          |       |            |
| helpful/instructive | 0     | 0,00%      |
| Comments            | 92    | 69,70%     |
| No answer           | 9     | 6,82%      |

How do you rate having studied abroad? Please describe your benefits and difficulties regarding your experience.



The diagram shows that a large majority of the participants have a positive view of their experiences regarding studying abroad, few have a neutral reference to it, but no one has bad associations.

In the comments, many alumni describe in particular the social exchange as the greatest gain. Often, international networks have been formed through the courses, which still exist after graduation and within contact is maintained. Likewise, many participants appreciate the possibility to interact with other cultures over a longer period of time. Also, many participants associated their time abroad with access to high-tech research items and facilities.

In terms of difficulties, few participants cited adjustment difficulties. These were then caused by cultural and language differences. High living costs were also mentioned. In addition, two participants complained about homesickness.

The following table lists the most mentioned benefits and difficulties

#### Benefits Difficulties

- Making international contacts
- Cultural exchance
- Access to high-tech research
- Cultural difficulties
- Language difficulties
- Homesickness

# Question 8: Where are you currently employed? Please also indicate your job title.

An overwhelming majority are employed at university institutions. Of these, the majority are researchers, and a somewhat smaller number works as lecturers. Some are currently doing their doctorate and are therefore also employed by universities.

The next largest group is employed by ministries or other government institutions. The small rest of partcipants are in the private sector, self-employed or unemployed.

Thirteen participants stated they were just doing their doctorates. It is striking that only one of these participants is doing his PhD in East Africa. The other twelve found a place at BOKU, in Japan, in the USA, Sweden or China.

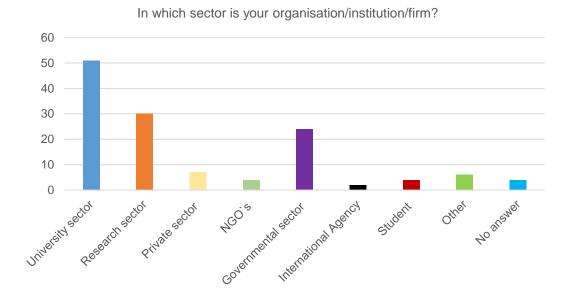
Six participants work full time or half time as consultants or experts in a field of limnology.

Also, six participants are currently not employed.

For reasons of confidentiality, the names of respondents' workplaces as indicated in the responses are not included in this report.

Question 9: In which sector is your organinisation/institution/firm?

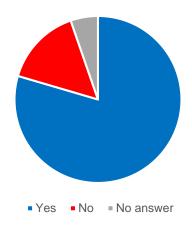
| Answer               | Count | Percentage |
|----------------------|-------|------------|
| University sector    | 51    | 38,64%     |
| Research sector      | 30    | 22,73%     |
| Private sector       | 7     | 5,30%      |
| NGO`s                | 4     | 3,03%      |
| Governmental sector  | 24    | 18,18%     |
| International Agency | 2     | 1,52%      |
| Student              | 4     | 3,03%      |
| Other                | 6     | 4,55%      |
| No answer            | 4     | 3,03%      |
| Not displayed        | 0     | 0,00%      |



Question 10: Was your IPGL/IWM/AEEM experience helpful to get the job?

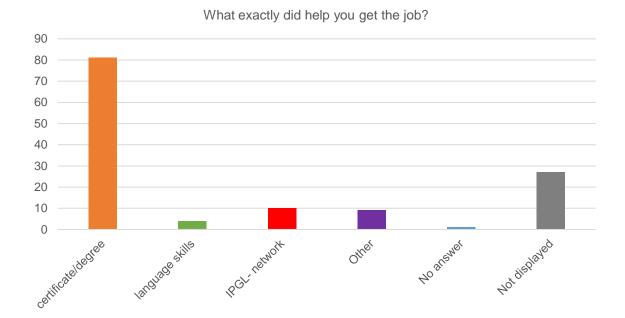
| Answer    | Count | Percentage |
|-----------|-------|------------|
| Yes       | 105   | 79,55%     |
| No        | 20    | 15,15%     |
| No answer | 7     | 5,30%      |

Was your IPGL/IWM/AEEM experience helpful to get the job?



Question 11: What exactly did help you get the job?

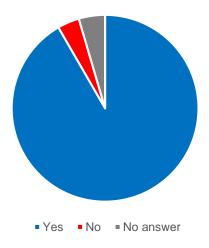
| Answer             | Count | Percentage |
|--------------------|-------|------------|
| certificate/degree | 81    | 61,36%     |
| language skills    | 4     | 3,03%      |
| IPGL- network      | 10    | 7,58%      |
| Other              | 9     | 6,82%      |
| No answer          | 1     | 0,76%      |
| Not displayed      | 27    | 20,45%     |



Question 12: Are you able to apply the skills, knowledge and experience that you have acquired during the IPGL training in your job? Please comment if this is not the case.

| Answer    | Count | Percentage |
|-----------|-------|------------|
| Yes       | 121   | 91,67%     |
| No        | 5     | 3,79%      |
| Comments  | 55    | 41,67%     |
| No answer | 6     | 4,55%      |





#### Comments

Only two participants commented in the way that they are NOT able to apply the skills, knowledge and experience aquired during the IPGL training. Both of them mentioned the lack of equipment, laboratory infrastructure and funding in the organisations they currently work at.

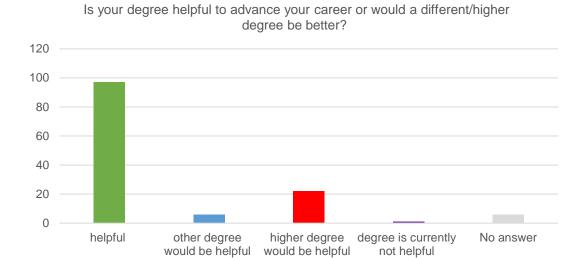
Many participants described, in which activity, project or sector they can apply the skills, knowledge and experiences aguired during the IPGL training.

Often times participants mentioned that the the IPGL experience is very helpful in academic activities like teaching, research or writing publications.

But also in other activities mostly related to water quality testing, to fishery or fish farming - the IPGL impact is praised.

Question 13: Is your degree helpful to advance your career or would a different/higher degree be better?

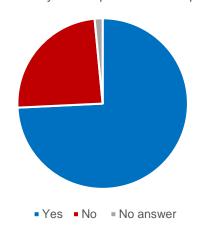
| Answer                          | Count | Percentage |
|---------------------------------|-------|------------|
| helpful                         | 97    | 73,48%     |
| other degree would be helpful   | 6     | 4,55%      |
| higher degree would be helpful  | 22    | 16,67%     |
| degree is currently not helpful | 1     | 0,76%      |
| No answer                       | 6     | 4,55%      |



Question 14: Do you have any former professional experience?

| Answer    | Count | Percentage |
|-----------|-------|------------|
| Yes       | 98    | 74,24%     |
| No        | 32    | 24,24%     |
| No answer | 2     | 1,52%      |

Do you have any former professional experience?



Question 15: What kind of former professional experience do you have?

| Answer        | 94 | 71,21% |
|---------------|----|--------|
| No answer     | 4  | 3,03%  |
| Not displayed | 34 | 25,76% |

#### Categories of the most common former experiences

In this question, it is noticeable that almost all answers in the extended circle can be assigned to Limnology. Especially "Fishery and Aquaculture" are two keywords that are often related to the former profession (25 participants). For example, some participants worked on fish farms or in fish farm management - others were scientifically involved in Aquaculture and Fishery and worked in laboratories and/or institutions such as the National Fisheries Research Organization.

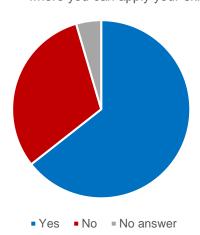
Another group can be classified as "Hygiene/Wastemanagment/Sanitation".

The final group are participants who cannot be categorized by their responses

Question 16: Apart from your employment, are you active in any other organisation, where you can apply your skills

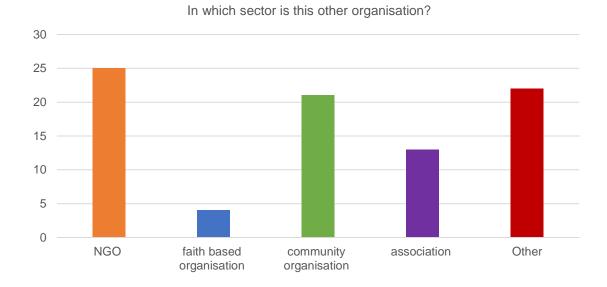
| Answer    | Count | Percentage |
|-----------|-------|------------|
| Yes       | 85    | 64,39%     |
| No        | 41    | 31,06%     |
| No answer | 6     | 4,55%      |

Apart from you employment, are your active in any other organisation, where you can apply your skills?



Question 17: In which sector is this other organisation?

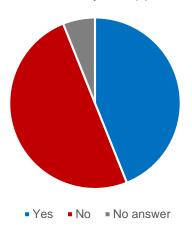
| Answer                   | Count | Percentage |
|--------------------------|-------|------------|
| NGO                      | 25    | 18,94%     |
| faith based organisation | 4     | 3,03%      |
| community organisation   | 21    | 15,91%     |
| association              | 13    | 9,85%      |
| Other                    | 22    | 16,67%     |
| No answer                | 0     | 0,00%      |
| Not displayed            | 47    | 35,61%     |



Question 18: Did you publish any research paper based on your thesis and/or the work you have done during your IPGL training? If yes, please indicate the paper title(s) and the journal(s)

| Answer    | Count | Percentage |
|-----------|-------|------------|
| Yes       | 58    | 43,94%     |
| No        | 66    | 50,00%     |
| Comments  | 60    | 45,45%     |
| No answer | 8     | 6,06%      |

Did you publish any research paper based on your thesis and/or the work you have done during your IPGL training? If yes, please indicate the paper title(s) and the journal(s).



### Scientific field of the papers

The scientific works indicated by the participants can be categorized in four research fields:

The first and largest body of work examines the interaction of inland fisheries or fish farms and water quality. The majority of these studies evaluate various measures to reduce the impact of fish farms on aquatic ecology and thereby improve fish farming.

The second largest part of the work falls in the area of sanitation and wastewater disposal. Here, mostly with the help of methods and findings from microbiology, influences of wastewater and the associated input of bacteria are investigated.

The third part examines water quality away from the first two research fields of "food security" and "hygiene". For example, the concentrations of heavy metals are determined or the relationship between zooplankton dynamics and water ecological quality factors is determined.

The last and smallest field of research can be assigned to the area of extended climate research. Thus, this research aims to provide insights regarding the relationship between land use/water use and greenhouse gas emissions.

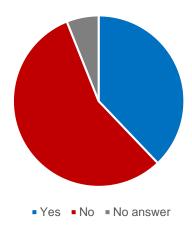
This work has been published in numerous International and National Journals, which are listed below (list not complete).

- School of Forestry, Environmental and Geographical Science (SFEGS) Collection
- Ethiopian Journal of Biological Science AAU II
- MDPI Open Access Journal (Sustainability)
- Official Journal of the International Lake Environment Committee (ILEC)
- Parasitology Research Journal
- African Journal of Aquatic Science II
- International Journal of Fisheries and Aquatic Studies
- PLOS ONE
- International Journal of Zoology and Animal Biology
- Aquaculture Research
- Marine and Freshwater Research
- Journal of Livestock Research for Rural Development
- Journal of food and Nutritional science research II
- Journal of Water, Sanitation and Hygiene for development II
- Journal of Environmetal Science and Water Resources
- Egerton Journal of Science and Technology
- African Journal of Ecology III H Index 57
- Ethiopian Journal of Science III
- Journal of Microbiology and Biotechnology
- Springer Netherlands
- MDPI Open Access
- Journal of Environmetal Science and Technology
- Water science and technology
- Journal of Environment Pollution and Human Health
- Journal of Biology, Agriculture and Healthcare
- African Journal of Biological Sciences
- Water Research
- International Journal of Biodiversity and Conservation
- Journal of Tropical Microbiology and Biotechnology
- Science of the Total Environment
- Scientific Africa

Question 19: Did you cooperate with any research projects based on your thesis and/or the work you have done during your IPGL training? If yes, please indicate the project title and corresponding institutions.

| Answer    | Count | Percentage |
|-----------|-------|------------|
| Yes       | 50    | 37,88%     |
| No        | 74    | 56,06%     |
| Comments  | 53    | 40,15%     |
| No answer | 8     | 6,06%      |

Did you cooperate with any research projects based on your thesis and/or the work you have done during your IPGL training? If yes, please indicate the project title and corresponding institutions.



### **Research Projects**

Most of the projects are in the area of "food security" – above all concerning inland fisheries/aquaculture. Likewise, numerous projects can be assigned to the area of hygiene/sanitation" as well as health. Occasionally, participants take part in projects in the field of "extended" climate research.

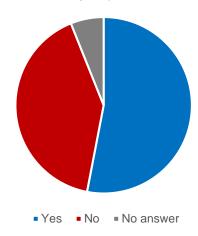
For reasons of confidentiality, only the organisations participating in the projects as indicated in the survey are listed below.

| Organisation  | Number of mentions |
|---|--------------------|
| Helsinki University, located in Kenia                         |                    |
| University of Bern  |                    |
| Kyombo University, Kampala                                    |                    |
| ADC   |                    |
| University of Helsinki  |                    |
| European Comission  | 3                  |
| Addis Abeba University  |                    |
| International Livestock Research Institute                    |                    |
| National Fisheries and Aquatic Life Research Center (NFALRC)  |                    |
| WWF   |                    |
| The National Fisheries Resources Research Institute (NaFIRRI) | 2                  |
| Global Water for Sustainability                               |                    |
| UNICEF  |                    |
| Global Challenges Research Fund (GCRF)                        |                    |
| USAID   |                    |
| EAC (East African Community)                                  |                    |
| World Bank  |                    |
| KMFRI   | 2                  |
| TaFIRI  |                    |
| BOKU (IHG) Institut für Zoologie                              |                    |
| Austrian Academy of Sciences ENKI public benefit cooperation  |                    |
| Alma Mater Studiorum - Università di Bologna                  |                    |
| Moi University  |                    |
| Egerton University  |                    |
| Department of Fisheries Resources Uganda                      |                    |
| Ethiopian Institute of Agricultural Research                  |                    |
| Government of the Democratic Republic of Congo (DRC)          |                    |
| Goverment of Uganda   |                    |
| Nile Basin Initiative (NBI)                                   |                    |
| Nile Equatorial Lakes Subsidary Action Program (NELSAP)       |                    |
| Global Environment Facility (GEF)                             |                    |
| WOTRO/DGIS Science for Global Development Programme           |                    |

Question 20: Did any formal or informal cooperation with academic or any other institutions/individuals emerge out of your participation in the IPGL training courses? If yes, please indicate.

| Answer    | Count | Percentage |
|-----------|-------|------------|
| Yes       | 70    | 53,03%     |
| No        | 54    | 40,91%     |
| Comments  | 51    | 38,64%     |
| No answer | 8     | 6,06%      |

Did any formal or informal cooperation with academic or any other institutions/individuals emerge out of your participation in the IPGL training courses? If yes, please indicate.



#### **Comments**

The cooperations that have been established can first be classified thematically. Once again, fisheries and aquaculture play a major role in the majority of the collaborations. Likewise, some limnology cooperations without reference to fisheries have been established or participate in such. Isolated cooperations can be classified in the area of "drinking water supply" and environmental animal protection.

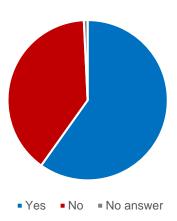
The institutions supporting or carrying these collaborations are either universities or non-university research centers, with university institutions predominating.

Some participants indicated the participation in the IPGL courses as cooperation.

Question 21: Are you a member of AQUAHUB Knowledge and Networking Platform?

| Answer    | Count | Percentage |
|-----------|-------|------------|
| Yes       | 79    | 59,85%     |
| No        | 52    | 39,39%     |
| No answer | 1     | 0,76%      |





Question 22: What are your experiences with the AQUAHUB Knowledge and Networking Platform? Please give us your thoughts on how to make it more meaningful and attractive.

| Answer        | 70 | 53,03% |
|---------------|----|--------|
| No answer     | 9  | 6,82%  |
| Not displayed | 53 | 40,15% |

Most comments are words of praise about the Aquahub platform. But also constructive suggestions are made.

### Arguments for positive experience with AQUAHUB-platform

- Good place for networking
- Source of scientific knowledge
- Dissemination of scientific work
- Job opportunities
- Information about further education (scholarship, fellowships, courses...)

### Suggestions to make it more meaningful and attractive

- Adding discussion forums
- Updating the platform more frequently
- Link to social media and communication tools like whattsapp/telegram
- PhD Links get posted
- Expansion into a global network
- Possibility to organize conferences

Question 23: What would make it more attractive for you becoming a member of the the AQUAHUB Knowledge and Networking Platform?

| Answer        | 45 | 34.09% |
|---------------|----|--------|
| No answer     | 7  | 5,30%  |
| Not displayed | 80 | 60,61% |

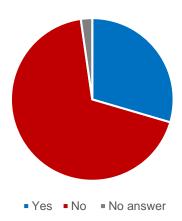
The responses reveal that numerous people are not aware of the existence of the AQUAHUB platform. Likewise, many participants stated that they had heard about it, but did not know exactly what the goal of the platform was and what its benefits would be if they joined. Furthermore, some participants named services that would encourage them to join, which already exist. For example, they mentioned that the possibility of networking or knowledge exchange would motivate them to join.

From the answers it can be concluded that there is a lack of information about the platform.

Question 24: Were you a member of the Eastern African Water Association?

| Answer    | Count Percent |        |
|-----------|---------------|--------|
| Yes       | 39            | 29,55% |
| No        | 90            | 68,18% |
| No answer | 3             | 2,27%  |

Were you a member of the Eastern African Water Association?



Question 25: What/How was your experience with the EAWA?

| Answer        | Count Percenta |        |
|---------------|----------------|--------|
| Answer        | 35             | 26,52% |
| No answer     | 4              | 3,03%  |
| Not displayed | 93             | 70,45% |

#### Comments

Experiences with EAWA vary widely. Many participants reported that EAWA was a good platform to network and exchange ideas with other researchers. It was appreciated that this exchange took place between IPGL alumni as well as with external researchers from East Africa.

However, about half of the comments were critical. For example, the platform was described as too inactive and poorly organized, which in turn led to motivational problems among members.

Question 26: Are there any opportunities for further education in limnology that you are aware of? Please indicate what kind of further education could be useful to you.

| Answer    | Count Percentaç |        |  |
|-----------|-----------------|--------|--|
| Yes       | 64              | 48,48% |  |
| No        | 62              | 46,97% |  |
| Comments  | 80              | 60,615 |  |
| No answer | 6               | 4,555  |  |

Are there any opportunities for further education in limnology that you are aware of? Please indicate what kind of further education could be useful to

to you.

#### **Comments**

Only a few answers were given to the sub-question about "further education that you are aware of". One participant mentioned the APPEAR program as a further education opportunity - also different scholarships were mentioned including the DAAD-Scholarship, Scholarship of Wagening University or the Phd-scholarship of the Boku.

A large part of the answers referred to the second question. Many participants expressed the wish to obtain a doctorate, but had difficulties achieving that goal. Thus, there were several appeals for the IPGL program to be expanded to include an opportunity to earn a doctorate. Also criticized was a lack of continuing education opportunities after the "Short Courses."

Some participants used the question to indicate what content would be beneficial to their continuing education. The most frequently mentioned topics were:

- climate research- modeling
- data science
- Micropollution

Question 27: Do you have any suggestions for improvement?

| Answer    | 116 | 87,88% |
|-----------|-----|--------|
| No answer | 16  | 12,12% |

Some participants used the last question to express their gratitude and appealed to continue the work.

Many comments, however, included constructive suggestions to improve the IPGL program.

The most frequent comment was related to the proposal to expand the IPGL program with a PhD program. For example, again many participants stated that they wanted to do a PhD but had difficulty finding an opportunity for it.

The second most mentioned comments are regarding the time pressure experienced during the courses. It was emphasized several times, as in question 5, that it would be useful to extend the time period for the content taught.

Similar to the first item with desires for PhD courses, the next largest group of comments can be categorized as "after the IPGL." Numerous comments described that assistance, in job placement, internships, or access to collaborations would be useful. Also, several participants suggest that initial placement steps in this direction would already be possible and useful during the courses. For this reason, among others, some participants also suggest improving the alumni network.

Suggestions were also formulated in terms of topics. Some participants would like to see more topics on climate change taught in the courses.

In the following table, the most frequent suggestions are mentioned first:

- Adding a PhD course
- More time for the content taught
- Support for job search/internship search/collaboration search
- Support for publication of scholarly work
- Improve alumni network
- Funding for scientific projects
- Expand the program
- Refresher Courses

Following suggestions were mentioned only once:

- More topics Africa related
- Support in housing in austria
- Alumnis share their experiences in the courses
- Two participants mentioned unequal treatment towards students from Uganda and Ethiopia in Kenia

### Annex 4

# ANNEX 5 PUBLICATION ANALYSIS REPORT

The purpose of this publication analysis is to assess the scientific impact of the IPGL alumni's publications at international level. Before starting the analysis, intensive consultations were carried out between the evaluation team and the IPGL office members. Additionally, methodological issues were discussed in a consultative meeting with BOKU research information system experts Horst Mayer and Anna Hikl as well as with BOKU quality manager Thomas Guggenberger. In this meeting, held on March 30, 2023, BOKU experts advised the evaluation team that it might be problematic to assess the scientific impact in terms of relevance and quality of African researcher by means of databases which are programmed according to Western academic standards. The high cost of access to these databases and to the journals listed therein can probably not be afforded by African institutions. Hence, these databases will most probably not realistically reflect the actual publication activity of IPGL alumni. Rather, scientific output by IPGL alumni might be publishes to a greater extent in regional journals, which does not necessarily diminish their relevance.

It was therefore agreed between the IPGL management and the evaluation team to consider the below outlined databased publication analysis as but one aspect of responding to the wider research question of alumni's scientific impact at regional and international level. This databased analysis has been complemented by qualitative research carried out in interviews and workshops during the field trips to Kenya, Uganda and Ethiopia. For an extensive discussion of the overall findings see section 5.

The following analysis was carried out using the web-based databank Scopus. The following search criteria were applied to the totality of IPGL alumni from Kenya, Uganda, Ethiopia, Tanzania, Rwanda, Burundi and Sudan:

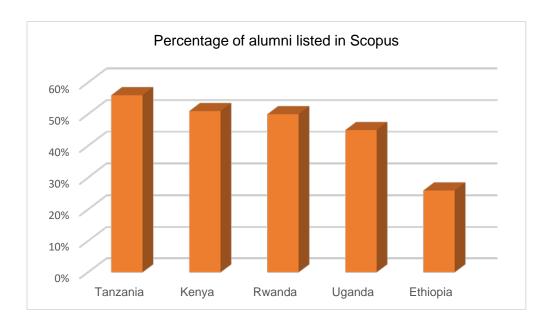
- percentage of alumni included in Scopus, listed per country
- percentage of female alumni as of all alumni listed in Scopus, per country
- number of publications, citations and H-index per alumni and country

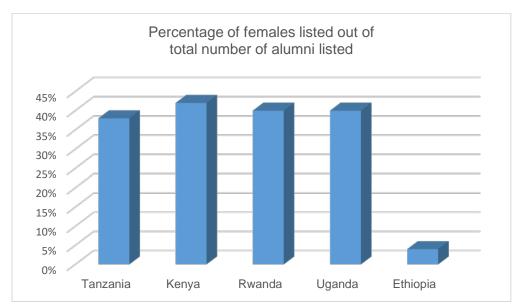
All indications (except percentage of total alumni per country) refer only to the group of alumni listed in Scopus. Due to technical constraints, queries of citations were confined to the time range 2008 – 2023 and cleared from self-citations. All queries were carried out between April 4 and 25, 2023 and updated between June 19 and 22, 2023. Results as of matching alumni were double-checked by the IPGL-office.

There were no matches for alumni from Burundi and Sudan. For the remaining countries, the following percentage of alumni are listed in Scopus.

| Country   | Tanzania | Kenya | Rwanda | Uganda | Ethiopia |
|---|----------|-------|--------|--------|----------|
| Percentage of alumni<br>listed in Scopus                                | 56%      | 51%   | 50%    | 45%    | 26%      |
| Percentage of females<br>listed out of total number<br>of alumni listed | 38%      | 42%   | 40%    | 40%    | 4%       |

### Annex 5

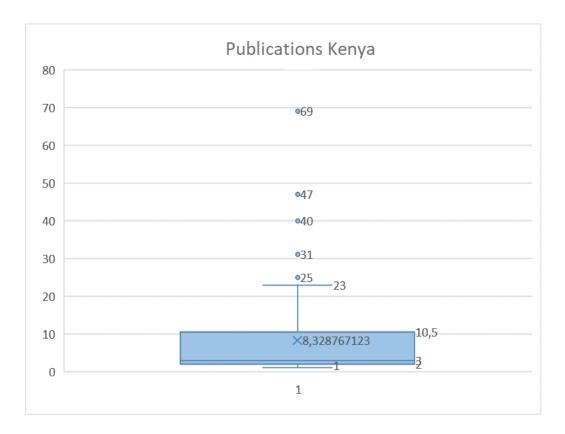





## Kenya

Out of a total of 142 alumni, 72 were found on Scopus (30 women and 42 men).

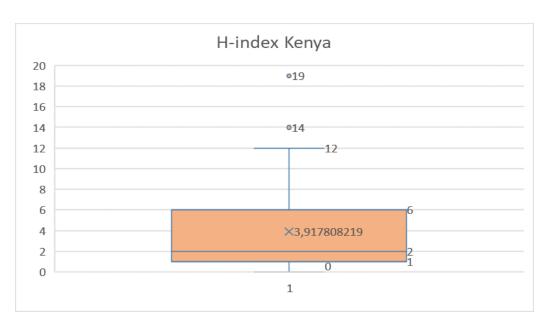
| Total Number of Alumni      | 142 | Highest number of publications     | 69   | Number of female alumni listed in Scopus                         | 30  |
|-----------------------------|-----|------------------------------------|------|--|-----|
| Number of matches in Scopus | 72  | Highest number of citing documents | 1492 | Number of male alumni listed in Scopus                           | 42  |
| Percentage                  | 51% | Highest h-index                    | 19   | Percentage of females<br>listed out of total nr<br>alumni listed | 42% |



Jude M. Mathooko is the alumnus with the highest number of publications (69). The median value is around 3 publications. The majority of alumni listed in Scopus have authored between 1 and 10 publications.



Jude M. Mathooko is equally the alumnus with the highest number of citing documents (1146). The median is 30 documents.

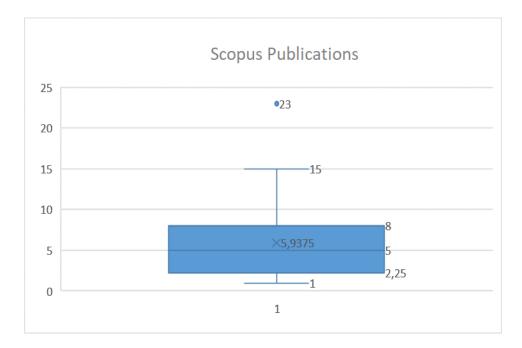


The highest H-index value is 19 (J.M. Mathooko and Kenneth R. M. Mavuti). The majority of listed alumni have an H-index between 0-6, the median being around 2.

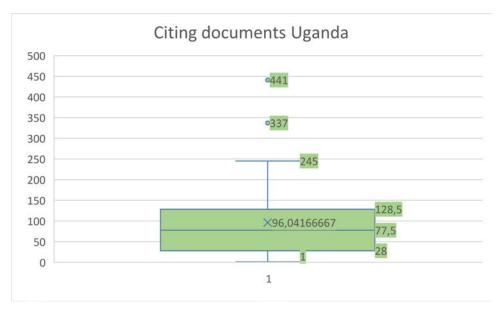
# Uganda

Out of a total of 108 alumni, 48 are listed in Scopus (19 women and 29 men).

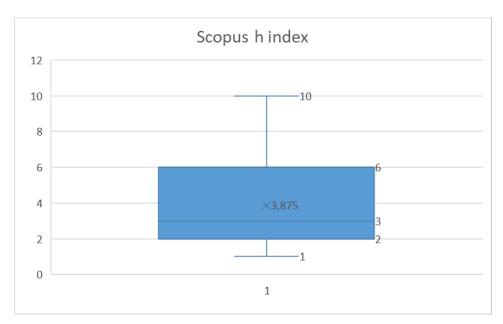
| Total Number of<br>Alumni   | 108 | Highest number of publications     | 23  | Number of female alumni listed in Scopus                         | 19  |
|-----------------------------|-----|------------------------------------|-----|--|-----|
| Number of matches in Scopus | 48  | Highest number of citing documents | 441 | Number of male alumni listed in Scopus                           | 29  |
| Percentage                  | 44% | highest h-index                    | 10  | Percentage of females<br>listed out of total nr<br>alumni listed | 40% |



The maximum number of publications is 23 (William Okello), the median being 5.



The highest number of citing documents is 441 (Rose Mary Mugidde), the median being 77.

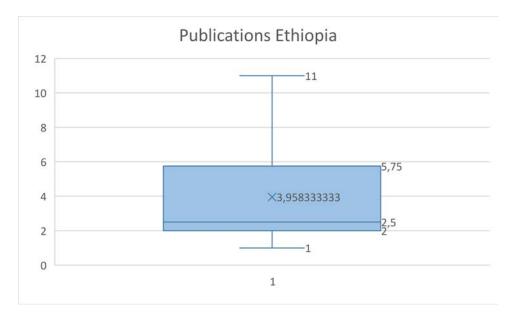


The highest h-index is 10 (Boniface Makanga), the median being 3.

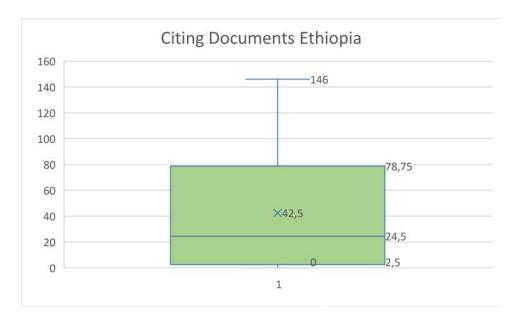
## **Ethiopia**

Out of a total of 90 alumni, 24 are listed in Scopus (1 woman and 23 men).

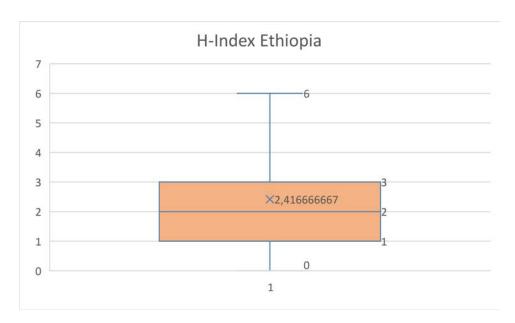
| Total Number of Alumni      | 90    | Highest number of publications     | 11  | Number of female alumni listed in Scopus                         | 1  |
|-----------------------------|-------|------------------------------------|-----|--|----|
| Number of matches in Scopus | 24    | Highest number of citing documents | 146 | Number of male alumni<br>listed in Scopus                        | 23 |
| Percentage                  | 26,7% | highest h-index                    | 6   | Percentage of females<br>listed out of total nr<br>alumni listed | 4% |



20 out of the 24 alumni listed in Scopus have authored between 1 and 6 publications. The remaining four have between 4 and 11 publications (Aschalew Lakew and Baye Sitotaw). The median amounts to 2.



The highest number of citing documents is 146 (Fasil Degefu), the median being 24.

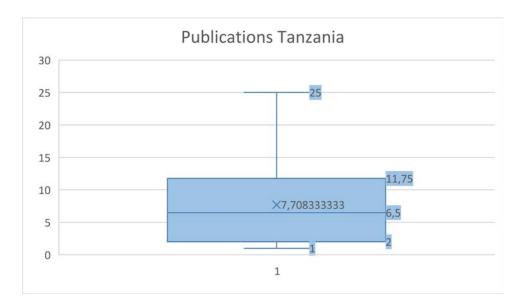


Three alumni have an h-index of 6. (D. Tadesse, G. Yemer, A. Haile). The median h-index is 2.

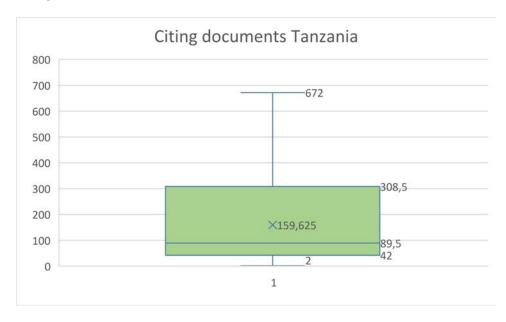
### **Tanzania**

Out of a total of 45 alumni, 24 are listed in Scopus (9 woman and 15 men).

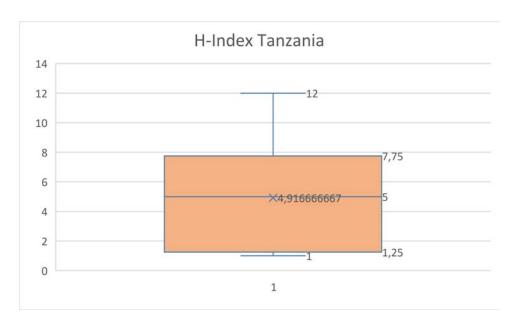
| Total Number of<br>Alumni   | 45  | Highest number of publications     | 25  | Number of female alumni listed in Scopus                   | 9   |
|-----------------------------|-----|------------------------------------|-----|--|-----|
| Number of matches in Scopus | 24  | Highest number of citing documents | 672 | Number of male alumni listed in Scopus                     | 15  |
| Percentage                  | 53% | highest h-index                    | 12  | Percentage of females listed out of total nr alumni listed | 38% |



18 out of a total of 24 alumni have authored between 1 and 11 publications. The remaining 6 rank between 12 and 18 publications, the highest number being 25 (Mwita Marwa Mangora).



The highest number of citing documents is 672 (Mugassa Rubindamayugi), the median being around 89.

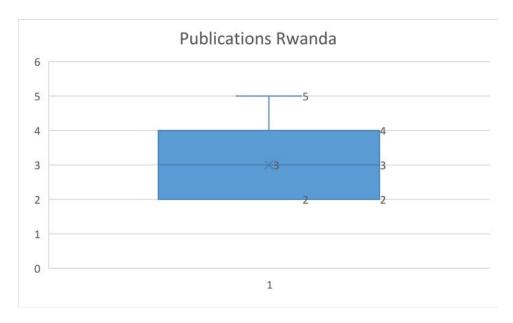


The highest h-index is 12 (Raphael Mwalyosi), the median being 5.

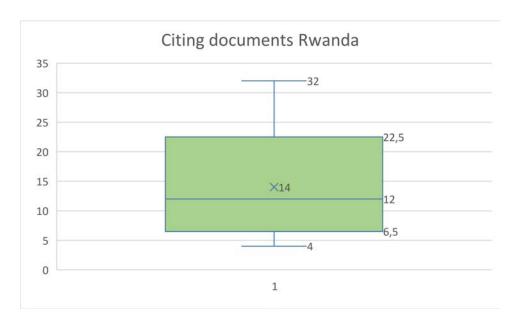
### Rwanda

Out of a total of 10 alumni, 5 are listed in Scopus (2 woman and 3 men).

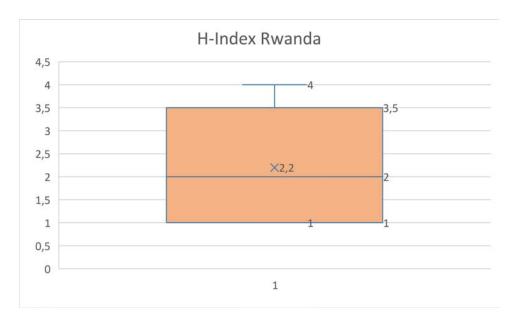
| Total Number of Alumni      | 10  | Highest number of publications     | 5  | Number of female alumni<br>listed in Scopus                      | 2   |
|-----------------------------|-----|------------------------------------|----|--|-----|
| Number of matches in Scopus | 5   | Highest number of citing documents | 32 | Number of male alumni<br>listed in Scopus                        | 3   |
| Percentage                  | 50% | Highest h-index                    | 4  | Percentage of females<br>listed out of total nr<br>alumni listed | 40% |



The alumni listed in Scopus have authored between 2 and 5 publications, the highest number being 5 (Marcellin Rutegwa).



The highest number of citing documents is 32 (Marcellin Rutegwa), the median being around 12.



The highest H-index is 4 (Marcellin Rutegwa), while the median amounts to 2.

### Interpretation of findings

The above analysis depicts that in the three countries of investigation (except Ethiopia), plus Tanzania and Rwanda, around 50 percent of the alumni are listed in the prestigious database Scopus, which proves that their publications are perceived and cited within the international scientific community. It has to be noted that the publication activity of alumni is in reality much bigger, since Scopus does not reference many local and regional journals, which may however be of significance at local and regional level.

As for gender distribution, female representation in Scopus is lower than male in all countries. However, in most countries the percentage of female alumni listed in Scopus is considerably high and proves the positive impact of the programme on female participation in research and science.

A case apart is Ethiopia. The percentage of alumni listed in Scopus is lower than that of the other countries (26.7%) as is the total number of publications and citing documents. At the level of gender distribution, only one female alumna is listed in Scopus. The reasons for these different publication patterns in Ethiopia might have to do with the more recent establishment of the AEEM programme with regard to its predecessors.

### Annex 5

# **ANNEX 6**

# SUMMARIES OF RECOMMENDATIONS FROM ANONYMOUS QUESTIONNAIRES

In the following, we have collected the recommendations for improvement retrieved from the anonymous questionnaires distributed during the following alumni workshops:

- 1) Nairobi, May 2nd 2023, Kampala, May 5th, 2023, Kampala, May 6th, 2023
- 2) Addis Abeba, June 28th, 2023

The below tables include only suggestions, not the whole statements as retrieved from the questionnaires. Topically similar suggestions have been summarised. In these cases, numbers in the column on the right side indicate the number of alumni stating the same or a similar topic. Illegible statements could not be considered. It is worth noting that many alumni highlighted their satisfaction with the course (with or without adding suggestions for improvements) and their gratefulness towards the organisers.

# Nairobi, May 2<sup>nd</sup> 2023 Kampala, May 5th, 2023 / Kampala, May 6th, 2023

Question 5: Do you have any suggestions on how the programme could be improved to better prepare graduates for their jobs?

| Topic   | Number of mentions |
|---|--------------------|
| More time for research. Six months not sufficient   | 3                  |
| Course extension to 24 months   |                    |
| Additional time may be needed for the tropical module in Africa   | 2                  |
| Students should be encouraged to publish their research in peer reviewed journals   |                    |
| Practical time for limnology and limnochemistry module should be increased  |                    |
| Introduce an optional session for students on mental health awareness   |                    |
| Add an aspect on work – life balance  |                    |
| Course on project management and leadership   | 3                  |
| Include course on policy development and leadership   |                    |
| Include a course on governance and management   |                    |
| Train participants on self/entrepreneurial skills   |                    |
| Research being carried out should focus on developmental emerging issues.   |                    |
| Eliminate repeated units in different institutions  |                    |
| Liaise with relevant organisations locally and internationally for internships or voluntary work.   |                    |
| Course on remote sensing and GIS  |                    |
| More field-based courses  |                    |
| Support to more students to take up the course  |                    |
| Inclusion of Environmental Impact Assessment Training, practical components and GIS training  |                    |
| All the module coordinators are just from one institution. It is important to include more institutions   |                    |
| The management of the course in Africa be broadened.  |                    |
| Incorporate lecturers from Africa into the program  |                    |
| Near the end of the course work, students normally have an idea on which project they will undertake. The students should thus be allowed to choose a few course works that will help them undertake their project (e.g. bioinformatics). |                    |
| More funding to allow more participants   |                    |
| If extended to African universities, these should be facilitated with field and laboratory equipment  |                    |
| Refresher courses in limnology  |                    |
| Continuation of invitation of those eminent professors in the limnology background  |                    |
| Increase funding towards research and development after graduation  |                    |
| Students should carry out research from their home countries with supervision from alumni where possible  |                    |
| Address new challenges in water resources like pollutants. Need to expose the students to up to date equipment or assessment approaches for emerging issues.  |                    |
| The course should regularly be reviewed to reflect the trending issues such as climate change and green technology.   |                    |
| In some countries (Uganda) the curriculum has been reviewed and there is need to harmonize.   |                    |

Question 7: What are your suggestions to improve AQUAHUB or any other form of alumni network/professional association to make it meaningful and attractive?

| Topic  | Number of mentions |
|--|--------------------|
| Introduce a subscription button on the site where interested members can get notification posts on email. Email notification can easily alert members on new posts.    |                    |
| This meeting was a good start. Nothing beats physical meetings and sharing of experiences.   |                    |
| Refresher courses can also work to bring people together   | 3                  |
| Addition of other thematic clusters to accommodate a wide range of research being done in the aquatic aquaculture field.   |                    |
| Regular meetings (virtual/physical) for alumni network.  | 2                  |
| Having a website (AQUAHUB) alone is not enough in attracting a wide range of alumni. Consider other social media platforms with structured membership to help network. |                    |
| Motivate members to share their ideas and opportunities through the platform   |                    |
| Encourage physical workshops geared towards making the AQUAHUB meaningful  |                    |
| Having joint team to write proposals for projects  |                    |
| Include a component on research projects   |                    |
| Establishment of an Aquahub fund with special focus on collaborative research  |                    |
| Have annual Aquahub meetings   |                    |
| Each country to register it as a professional body   | 2                  |
| Create a discussion section where people get to discuss different topics and ideas   |                    |
| Form a management team involving several institutions.   |                    |
| Communications twice a month rather than once.   |                    |
| Make the registration process easier.  |                    |
| Shorten the process of posting in the platform   |                    |
| Develop an app that can be installed on the phone for easy access  |                    |
| The structure could be improved to have an active executive board or a scientific panel that would actively direct the activities                                      |                    |
| Come together in form of refresher courses, then also collaborate for big research   |                    |
| Sending out communications whenever they are there.  |                    |
| Advertise widely   |                    |
| Get representatives in all countries   |                    |
| Expand on the administration of the platform – the south partners can nominate a person from each institution to contribute to uploading the information.              |                    |
| Need to come up with a journal to publish original research works  |                    |
| Having networking sessions at least once with the alumni, either virtual or in person  |                    |
| Circulate newsletters to members as a reminder of ongoing activities.  |                    |

## Question 8: Do you have any suggestions for improvement?

| Topic   | Number of mentions |
|---|--------------------|
| Introduce phd programme   |                    |
| Refresher courses   | 2                  |
| More finance should be provided to support more upcoming researchers.   |                    |
| Egerton's laboratory to be more equipped.   |                    |
| Legislation course at BOKU should come first  |                    |
| Support EAWA as a regional professional body for limnologists in Eastern Africa. Such support will promote regional cooperation of the alumni |                    |
| Aquahub could establish various grants including research and mobility to Austrian and local host institutions                                |                    |
| Increase time to 24 months  |                    |
| Increase allowance to reflect cost of living  |                    |
| Reception in the Netherlands to be improved as many students get lost in the airport.   |                    |
| Extend the training to all countries with water bodies.   |                    |
| Meeting at least once a year by e.g. organising conferenced to present papers or research   |                    |
| Forming collaborations in research  |                    |
| Exchanging or also forming journal to publish work.   |                    |
| Strengthen alumni association further by having members registered  |                    |
| Incorporate a course on water and wastewater treatment to cater for alumni working in the water supply sector.                                |                    |

## 2) Addis Abeba, June 28th, 2023

# Question 6: Do you have any suggestions on how the programme could be improved to better prepare graduates for their jobs?

| Topic   | Number of mentions |
|---|--------------------|
| Programme wonderful, but please connect the graduates with the area to employ directly; there should be job opportunities at each coordinating organisation |                    |
| Link with other universities (e.g. Vienna)  |                    |
| More time allocated for the programme   |                    |
| Improve facilities at Bahir Dar   |                    |
| Link with institutions who provide employment opportunities   |                    |
| Students should work on the real problems of their country  |                    |
| Upgrade infrastructure  |                    |
| More practical aspects in the programme   | 4                  |
| Start PhD programme   | 6                  |
| Scale up, not just freshwater, for instance also public health aspects, waste water for irrigation  |                    |
| Each and every activity in the programme should be as per the proposal of the project   |                    |
| Remove redundancies   |                    |
| Open opportunities for graduates with water bottling companies (in addition to universities and research institutes)  |                    |
| Internships   |                    |
| Practical session from AAU and BDU should be improved   |                    |
| Allocate enough budget for research   |                    |
| Expand network with higher education institutes and organisations involved in   |                    |
| aquatic science   |                    |
| Provide advanced software skills (e.g. R, SPSS, EIS)  | 2                  |
| Mobilise resources for research projects  |                    |

### Question 9: What are your suggestions to improve AQUAHUB and/or EFASA

| Topic  | Number of mentions |
|--|--------------------|
| Participate young graduates and the experienced ecologists share their experience through workhops, different websites   |                    |
| Publication of papers related with water and fisheries   |                    |
| Use indigenous knowledge   |                    |
| It would be good if the [EFASA] conference is highly emphasized on prioritizing environmental solutions  |                    |
| Ensuring the presence of reliable financial source for EFASA   |                    |
| Both: must create their own financing source (their own project, consultancy work)   |                    |
| Increase the visibility of both via advertisement  |                    |
| Creating and developing practical training demonstration   |                    |
| It would be nice if the registration platform is friendly for AQUAHUB  |                    |
| Carry out annual conference in collaboration   |                    |
| Add more members   |                    |
| Better organized   |                    |
| It should be multi-disciplinary, practical oriented, goal-oriented, incorporate aquafarmers  |                    |
| Training opportunity that may help how to advance research skills  |                    |
| Both of them should focus on research publications, project coordination among alumni members, funding opportunities and capacity building issues  |                    |
| They have to work on incorporating all responsible bodies and create common understanding throughout the country region  |                    |
| Integrate them together and help members to integrate for research   |                    |
| Apart from serving as an information exchange platform, it would be much more impactful if the programme is engaging itself to solve some of the key challengers in the field of aquatic ecosystem by helping the alumni with fund |                    |
| Participation from other countries in EFASA  |                    |
| EFASA: experience sharing with other countries once a year   |                    |
| EFASA: recruit website manager   |                    |
| EFASA: regularly update website  |                    |
| EFASA: free/transparent posting of relevant papers, news   |                    |
| EFASA: do some work in high schools to share knowledge with young students   |                    |
| more conferences in which new members could be better informed of the cause of EFASA   |                    |
| AQUAHUB: link to open source & fund, papers, scholarships, timely release of posts   |                    |
| AQUAHUB: more funding opportunity news   |                    |
| AQUAHUB: provide alerting emails   |                    |

# Question 10: Do you have any suggestions for improvement of the AEEM Programme? Would you like to share any other comments with us?

| Topic  | Number of mentions |
|--|--------------------|
| Upgrade to PhD programme   | 11                 |
| Support search for employment  |                    |
| Increase practical training section in quantity and quality (more modern lab equipment, field facilities)  | 3                  |
| Improve practical sessions at AAU and BDU  |                    |
| Lab facilities should be provided to all institutions equally  |                    |
| The research topics the students address should align with the thematic problem of the infrastructure (focus on the challenges of society)   | 2                  |
| Research for MSc thesis can be done in collaboration with governmental institutes and NGO, it helps to increase its future importance to government and NGO sector, and increases the influence of the programme |                    |
| Increase stipends  | 4                  |
| Provide adequate research funding  | 2                  |
| Provide publication incentives to motivate members/students to publish their research  |                    |
| Duration should be 2 years   |                    |
| Increase participation of female students  |                    |
| Courses should be updated  |                    |
| Focus on developing students/staffs which are already working in the area  |                    |
| Remove redundancies  |                    |
| Extend stay at NFALRC, Sebeta, as too much is given in a short time  |                    |
| Instead of taking exams, I believe students should do or work on a project which can show the knowledge they attained  |                    |
| All institutions should give attention to the management and students should accomplish according to schedule  |                    |
| Advisable to share experiences on a quarterly basis regarding the performance of the program within the university   |                    |
| The curriculum is nice – full implementation is essential  |                    |
| Increase international collaboration   |                    |

# ANNEX 7 LIST OF INTERVIEWS AND WORKSHOPS

### Interviews

| Interview<br>Nr.       | Name                   | Function/Position  | Institution                                | Date of<br>Interview | Location              |
|------------------------|------------------------|--|--|----------------------|-----------------------|
| Austria                |                        |  |  |                      |                       |
| 1                      | Sabine Wanzenböck      | Former IPGL Staff  | Formerly Austrian Academy of Science (ÖAW) | 07.11.2022           | online                |
| 2                      | Elisabeth Förg         | Former ADA Education Desk                                  | Formerly ADA                               | 07.11.2022           | online                |
| 3 – Group<br>Interview | Gerold Winkler         | IPGL Manager   | воки                                       | 09.11.2022           | BOKU                  |
| 3                      | Nina Haslinger         | IPGL Office  | BOKU                                       | 09.11.2022           | BOKU                  |
| 4                      | Gerhard Imhof          | Former IPGL Manager  | Formerly Austrian Academy of Science (ÖAW) | 18.11.2022           | ÖFSE                  |
| 5                      | Carsten Schulz         | Vice rector for Academic<br>Affairs                        | воки                                       | 01.12.2022           | BOKU                  |
| 6                      | Thomas<br>Guggenberger | Head of Quality Management Unit                            | BOKU                                       | 07.12.2022           | BOKU                  |
| 7 – Group<br>Interview | Stefan Schmutz         | Professor, IPGL Lecturer                                   | воки                                       | 07.12.2022           | BOKU                  |
| 7                      | Herwig Waidbacher      | Prof. em., Former IPGL lecturer                            | BOKU                                       | 07.12.2022           | BOKU                  |
| 8                      | Günter<br>Langergraber | Head of Department of Water,<br>Atmosphere and Environment | BOKU                                       | 12.12.2022           | BOKU                  |
| 9 – Group<br>Interview | Thomas Hein            | Professor; IPGL lecturer                                   | BOKU                                       | 14.12.2022           | BOKU                  |
| 9                      | Wolfram Graf           | Ass. Professor, IPGL lecturer                              | BOKU                                       | 14.12.2022           | BOKU                  |
| 10                     | Hans Schattauer        | Formerly ADA staff   | Formerly ADA                               | 15.12.2022           | online                |
| 11                     | Gertraud Findl         | Formerly ADA education desk                                | Formerly ADA                               | 15.12.2022           | Coffee shop<br>Vienna |

| 12                      | Reinhold Gruber              | Desk for Economy and Education                                       | Ministry for European and Foreign Affairs                      | 10.01.2023 | online |
|-------------------------|------------------------------|--|--|------------|--------|
| 13 – Group<br>Interview | Margarita Calderon-<br>Peter | Head of International Relations                                      | BOKU   | 10.01.2023 | online |
| 13                      | Barbara<br>Hinterstoisser    | Formerly vice rector for academic affairs                            | BOKU   | 10.01.2023 | online |
| 13                      | Nicole Fohringer             | Staff of International Relations                                     | BOKU   | 10.01.2023 | online |
| 14 – Group<br>Interview | Matthias Themel              | ADA education desk   | ADA  | 19.01.2023 | ADA    |
| 14                      | Erwin Künzi                  | ADA Head of Division for Themes and Quality                          | ADA  | 19.01.2023 | ADA    |
| 15                      | Andreas Melcher              | Deputy Head of the Institute for Development Research, IPGL lecturer | BOKU   | 15.02.2023 | воки   |
| 16 – Group<br>Interview | Andreas Obrecht              | Head of Sector Research for<br>Development Cooperation               | Austria's Agency for Education and Internationalisation (OeAD) | 16.02.2023 | OeAD   |
| 16                      | Julia Lichtkoppler-<br>Moser | Programme Officer APPEAR   | Austria's Agency for Education and Internationalisation (OeAD) | 16.02.2023 | OeAD   |
| Netherlands             |                              |  |  |            |        |
| 17 – Group<br>Interview | Gretchen Gettel              | Lecturer   | IHE Delft  | 29.11.2022 | Online |
| 17                      | Ken Irvine                   | Chair Department of Water<br>Resources and Ecosystemsr               | IHE Delft  | 29.11.2022 | Online |

| Kenya                   |                        |   |  |            |  |
|-------------------------|------------------------|---|--|------------|--|
| 18                      | Nzulu Kitaka           | LWM Kenya coordinator   | EGU  | 30.4.2023  | EGU  |
| 19 – Group<br>Interview | Steve Omondi           | Dean faculty of science   | EGU  | 01.05.2023 | EGU  |
| 19                      | Moses N. Gichuki       | outgoing Dean faculty of science                                  | EGU  | 01.05.2023 | EGU  |
| 20                      | Alex Kahi              | Former Deputy Vice<br>Chancellor in charge of<br>Academic Affairs | EGU  | 01.05.2023 | EGU  |
| 21                      | Jonathan Munguti       | Head Aquaculture Division at KMFRI                                | KMFRI  | 02.05.2023 | UKC, Nairobi   |
| 22                      | Christian Felber       | Austrian Ambassador Kenya   | Austrian Embassy Kenya   | 03.05.2023 | Austrian<br>Embassy Kenya                                      |
| 23                      | Jacob Iteba            | Fishery officer   | County Governments Busia                                       | 14.05.2023 | Busia County,<br>several places,<br>visits and expert<br>talks |
| 24                      | Chrisphine<br>Nyamweya | Researcher at KMFRI   | KMFRI – Kisumu, Kenya Marine<br>& Fisheries Research Institute | 15.05.2023 | KMFRI Kisumu   |
| 25 – Group<br>Interview | Kevin Obiero           | Researcher  | KMFRI – Kisumu, Kenya Marine<br>& Fisheries Research Institute | 15.05.2023 | KMFRI Sangoro  |
| 25                      | Cecilia Obiero         | Researcher  | KMFRI – Kisumu, Kenya Marine<br>& Fisheries Research Institute | 15.05.2023 | KMFRI Sangoro  |
| 26                      | Nicholas Outa          | Entrepreneur in Aquaculture and regenerative Agriculture          | NGO DalAqua  | 15.05.2023 | Kisumu   |
| 27                      | Joel Onyango           | Head of the Climate Resilient Economies (CRE) programme           | ACTS – African Centre for Technology Studies                   | 18.05.2023 | Nairobi  |

| Uganda                  |  |  |   |            |   |
|-------------------------|--|--|---|------------|---|
| 28                      | Lillian Idrakua  | Commissioner                             | Ministry of Water & Environment, Directorate of Water Resource Management | 04.05.2023 | Ministry of Water<br>& Environment<br>Entebbe |
| 29                      | Richard Kyambadde  | Principle Wetlands Officer               | Ministry of Water & Environment   | 04.05.2023 | Ministry of Water<br>& Environment<br>Kampala |
| 30                      | Roswitha Kremser   | Head ADA Coordination Office<br>Kampala  | ADA Coordination Office<br>Kampala  | 05.05.2023 | ADA<br>Coordination<br>Office Kampala         |
| 31 – Group<br>Interview | Peter Akoll and colleagues   | Researchers at Makerere<br>University    | Makerere University   | 08.05.2023 | Makerere<br>University<br>Kampala             |
| 32                      | Denis Byamukama  | Director Environment and Water Resources | WSS Services (U) Ltd  | 08.05.2023 | WSS Services<br>(U) Ltd Kampala               |
| 33 – Group<br>Interview | Grace Saanyu; Mary<br>Kaggwa; Santa<br>Maria Asio; and<br>colleagues | Researchers at Kyambogo<br>University    | Kyambogo University   | 09.05.2023 | Kyambogo<br>University<br>Kampala             |
| 34                      | Rose Kaggwa  | Director                                 | NWSC – National Water and<br>Sewerage Corporation                         | 09.05.2023 | NWSC Kampala                                  |
| 35 – Group<br>Interview | Winnie Nkalubo   | Director                                 | NaFIRRI – National Fisheries<br>Resources Research Institute,<br>Jinja    | 10.05.2023 | NAFIRI Jinja                                  |
| 35                      | William Okello   | Researcher                               | NaFIRRI – National Fisheries<br>Resources Research Institute,<br>Jinja    | 10.05.2023 | NAFIRI Jinja                                  |
| 36                      | Gladys Nalunkuma   | Buvuma District environment<br>Officer   | Buvuma District   | 12.05.2023 | Buvuma Island                                 |

| Ethiopia                |                                    |  |  |            |  |
|-------------------------|------------------------------------|--|--|------------|--|
| 37 – Group<br>Interview | Getachew Benebere                  | AEEM and Aquahub coordinator at BDU  | BDU  | 26.06.2023 | BDU  |
| 37                      | Goraw Goshu                        | Assistant Professor  | BDU, Blue Nile Water Institute                                     | 26.06.2023 | BDU  |
| 38                      | Ayalew Wondie                      | Director   | Lake Tana and other water bodies protection and development agency | 26.06.2023 | Lake Tana and other water bodies protection and development agency     |
| 39                      | Erkie Asmare                       | Officer  | Bahir Dar Fisheries and Other Aquatic Life Research Center         | 27.06.2023 | Bahir Dar<br>Fisheries and<br>Other Aquatic<br>Life Research<br>Center |
| 40                      | Tesfaye Shiferaw<br>Bogale Tesfaye | Vice President Research & Extension  | BDU  | 27.06.2023 | BDU  |
| 41 – Group<br>Interview | Tadesse Fetahi                     | AEEM Coordinator; Director for Research  | AAU  | 29.06.2023 | AAU  |
| 41                      | Beza Afework                       | Head of Zoology Department   | AAU  | 29.06.2023 | AAU  |
| 41                      | Abebe Getahun                      | Professor, former Head of Zoology Department   | AAU  | 29.06.2023 | AAU  |
| 41                      | Seyoum Mengistou                   | Professor, Postgraduate program coordinator, Aquatic Science, Fisheries and Aquaculture (ASFA) | AAU  | 29.06.2023 | AAU  |
| 42                      | Doris Gebru-<br>Zeilermayr         | Head ADA Coordination Office   | ADA Coordination Office<br>Ethiopia                                | 29.06.2023 | ADA<br>Coordination<br>Office  |
| 43                      | Mekuria Argaw                      | Director   | Horn of Africa Regional<br>Environment Center, AAU                 | 29.06.2023 | AAU  |

### Annex 7

| 44                      | Adamneh Dagne    | Senior scientist and Aquaculture                       | EIAR – Ethiopian Institute for Agricultural Research   | 30.06.2023 | EIAR – Ethiopian<br>Institute for<br>Agricultural<br>Research |
|-------------------------|------------------|--|--|------------|---|
| 45                      | Feleke Zewge     | Director   | World bank project "African<br>Centre of Excellence in Water<br>Management" at Addis Ababa<br>University | 01.07.2023 | AAU   |
| 46 – Group<br>Interview | Brehan Mohammed  | President  | EFASA – Ethiopia Fisheries & Aquatic Science Association   | 03.07.2023 | AAU   |
| 46                      | Mekonnen Hailu   | Vice-President   | EFASA – Ethiopia Fisheries & Aquatic Science Association   | 03.07.2023 | AAU   |
| 47                      | Yohannes Zerihun | Director of Ecohydrology<br>Coordination Office        | Ministry of Water, Irrigation & Electricity  | 03.07.2023 | AAU   |
| 48                      | Fasil Dawit      | Head, Fisheries and<br>Aquaculture Development<br>Desk | Ministry of Agriculture  | 03.07.2023 | AAU   |

# Workshops

| Nr       | WS target group  | Date       | Location          |
|----------|--|------------|-------------------|
|          |  |            |                   |
| Austria  |  |            |                   |
|          | LWM students 2022/23   | 09.11.2022 | BOKU              |
|          | IPGL Alumni inscribed in phd at BOKU                           | 10.11.2022 | BOKU              |
| Kenya    |  |            |                   |
|          | IPGL Alumni present at the Africa UniNet General Assembly, EGU | 19.10.2022 | EGU               |
|          | LWM Staff at EGU   | 20.10.2022 | EGU               |
|          | IPGL Alumni Kenya  | 02.05.2023 | United Kenya Club |
| Uganda   |  |            |                   |
|          | IPGL Alumni Uganda   | 05.05.2023 | Kolping Kampala   |
|          | IPGL Alumni Uganda   | 06.05.2023 | Kolping Kampala   |
| Ethiopia |  |            |                   |
|          | IPGL Alumni Ethiopia, AEEM alumni and students                 | 28.06.2023 | Desalegn Hotel    |
|          |  |            |                   |

# ANNEX 8 LIST OF CONSULTED DOCUMENTS

### 1. Project Proposals and Reports

All Project Proposals for OEZA Projekt 612-00 from 1998–2018 All Project Reports of OEZA Projekt 612-00 from 1998–2022 as provided by the contractor

### 2. Evaluation Reports (in chronological order)

Siebel, W. / Etienne, A. / Zauner, A. (2001): Evaluation. International Post-Graduate Training Course in Limnology (IPGL). Vienna, ÖFSE.

Hartung, H. (2008): Feasibility Study. Regional Programme on Water Education and Research in East Africa. Stuttgart, FAKT.

Day, J. (2014): Review of the joint Limnology and Wetlands Management Programme offered at Egerton University, Kenya; the Universität für Bodenkultur, Wien, Austria; UNESCO-IHE Institute for Water Education, the Netherlands. University of Cape Town.

Roemling, C. / Silvestrini, S. (2018): Final Report. Evaluation of CAPAQUA II (2015–2018). Saarbrücken, CEVAL.

Syspons (2021): Assessment of AQUAHUB – Education and Research Hub for the Sustainable Management of Aquatic Ecosystems in Eastern Africa. Final Report. Berlin, Syspons.

### 3. Literature on earlier IPGL project phases (in chronological order)

Clement, Werner / Gruber, Karl Heinz / Krobath, Hermann / Zapotocky, Klaus (1975): Die Österreichische Bildungshilfe. Erfahrungen und Zukunftskonzeptionen. Untersuchungsphase I. Leitlinien wirksamer Bildungshilfe. Wien, ÖFSE. ÖFSE Signatur: 07580

ÖFSE (1976): Deskriptiver Vorbericht der Evaluierung der Hochschulkurse, Berufsausbildungsund Beamtenfortbildungskurse für Absolventen aus Entwicklungsländern. Wien. ÖFSE Signatur: 08605

Hufnagel, F. / Krobath, H. / Langthaler, R. (1978): Bildungshilfe für Entwicklungsländer in Österreich. Eine Untersuchung der aus staatlichen Mitteln geförderten Ausbildungs- und Betreuungsaktionen. Wien, ÖFSE.

Imhof, G. (1987): Limnologie in Ostafrika. Auswertung bisheriger und Erkundung neuer Möglichkeiten der Entwicklungszusammenarbeit Österreichs mit ostafrikanischen Ländern auf dem Gebiet der Limnologie. Bericht einer Erkundung im Sudan, Kenia, Uganda, Tansania und Burundi im Juli/August 1986. Im Auftrag des Bundesministeriums für Auswärtige Angelegenheiten. Wien.

Imhof, G. (1991): Der Internationale Postgraduierten Lehrgang in Limnologie "UNESCO-Kurs". Sonderdruck aus: 10 Jahre Institut für Limnologie. Abt. Mondsee. 1981–1991. Österreichische Akademie der Wissenschaften.

ÖFSE (1996): Verbleib und Reintegration von StipendiatInnen der Österreichischen Entwicklungszusammenarbeit. Ergebnisse der AbsolventInnenstudie. ÖFSE Edition 5. Wien.